


CompTIA A+ Certification Exam Core 1 Objectives

EXAM NUMBER: CORE 1 (220-1101)



About the Exam

Candidates are encouraged to use this document to help prepare for the CompTIA A+ Core 1 (220-1101) certification exam. In order to receive the CompTIA A+ certification, you must pass two exams: Core 1 (220-1101) and Core 2 (220-1102). The CompTIA A+ Core 1 (220-1101) and Core 2 (220-1102) certification exams will verify the successful candidate has the knowledge and skills required to:

- · Install, configure, and maintain computer equipment, mobile devices, and software for end users
- Service components based on customer requirements
- Understand networking basics and apply basic cybersecurity methods to mitigate threats
- Properly and safely diagnose, resolve, and document common hardware and software issues
- Apply troubleshooting skills and provide customer support using appropriate communication skills
- Understand the basics of scripting, cloud technologies, virtualization, and multi-OS deployments in corporate environments

This is equivalent to 12 months of hands-on experience working in a help desk support technician, desktop support technician, or field service technician job role. These content examples are meant to clarify the test objectives and should not be construed as a comprehensive listing of all the content of this examination.

EXAM ACCREDITATION

The CompTIA A+ Core 1 (220-1101) exam is accredited by ANSI to show compliance with the ISO 17024 standard and, as such, undergoes regular reviews and updates to the exam objectives.

EXAM DEVELOPMENT

CompTIA exams result from subject-matter expert workshops and industry-wide survey results regarding the skills and knowledge required of an entry-level IT professional.

CompTIA AUTHORIZED MATERIALS USE POLICY

CompTIA Certifications, LLC is not affiliated with and does not authorize, endorse, or condone utilizing any content provided by unauthorized third-party training sites (aka "brain dumps"). Individuals who utilize such materials in preparation for any CompTIA examination will have their certifications revoked and be suspended from future testing in accordance with the CompTIA Candidate Agreement. In an effort to more clearly communicate CompTIA's exam policies on use of unauthorized study materials, CompTIA directs all certification candidates to the CompTIA Certification Exam Policies. Please review all CompTIA policies before beginning the study process for any CompTIA exam. Candidates will be required to abide by the CompTIA Candidate Agreement. If a candidate has a question as to whether study materials are considered unauthorized (aka "brain dumps"), he/she should contact CompTIA at examsecurity@comptia.org to confirm.

PLEASE NOTE

The lists of examples provided in bulleted format are not exhaustive lists. Other examples of technologies, processes, or tasks pertaining to each objective may also be included on the exam, although not listed or covered in this objectives document. CompTIA is constantly reviewing the content of our exams and updating test questions to be sure our exams are current, and the security of the questions is protected. When necessary, we will publish updated exams based on existing exam objectives. Please know that all related exam preparation materials will still be valid.



TEST DETAILS


Required exam	A+ Core 1 (220-1101)
Number of questions	Maximum of 90
Types of questions	Multiple-choice and performance-based
Length of test	90 minutes
Recommended experience	12 months of hands-on experience in a help desk support technician, desktop support technician, or field service technician job role
Passing score	675 (on a scale of 100-900)

EXAM OBJECTIVES (DOMAINS)

The table below lists the domains measured by this examination and the extent to which they are represented.

DOMA	IN PERCENTAGE OF EXA	MINATION	
		4=0/	
1.0	Mobile Devices	15%	
2.0	Networking	20%	
3.0	Hardware	25%	
4.0	Virtualization and Cloud Computing	11%	
5.0	Hardware and Network Troubleshooting	29%	
Total		100%	





.1.0 Mobile Devices

- Given a scenario, install and configure laptop hardware and components.
 - Hardware/device replacement
 - Battery
 - Keyboard/keys
 - Random-access memory (RAM)
- Hard disk drive (HDD)/solidstate drive (SSD) migration
- HDD/SSD replacement
- Wireless cards

- Physical privacy and security components
 - Biometrics
 - Near-field scanner features
- 12 Compare and contrast the display components of mobile devices.
 - Types
 - Liquid crystal display (LCD)
 - In-plane switching (IPS)
 - Twisted nematic (TN)
 - Vertical alignment (VA)
 - Organic light-emitting diode (OLED)
- Mobile display components
- WiFi antenna connector/ placement
- · Camera/webcam
- Microphone

- · Touch screen/digitizer
- Inverter

- Given a scenario, set up and configure accessories and ports of mobile devices.
 - Connection methods
 - Universal Serial Bus (USB)/ USB-C/microUSB/miniUSB
 - Lightning
 - Serial interfaces
 - Near-field communication (NFC)
 - Bluetooth
 - Hotspot

- Accessories
 - Touch pens
 - Headsets
 - Speakers
 - Webcam

- Docking station
- Port replicator
- Trackpad/drawing pad



Given a scenario, configure basic mobile-device network connectivity and application support.

- Wireless/cellular data network (enable/disable)
 - 2G/3G/4G/5G
 - Hotspot
 - Global System for Mobile Communications (GSM) vs. code-division multiple access (CDMA)
 - Preferred Roaming List (PRL) updates
- Bluetooth
 - Enable Bluetooth
 - Enable pairing
 - Find a device for pairing
 - Enter the appropriate PIN code
 - Test connectivity

- · Location services
 - Global Positioning System (GPS) services
 - Cellular location services
- Mobile device management (MDM)/mobile application management (MAM)
 - Corporate email configuration
 - Two-factor authentication
 - Corporate applications

- Mobile device synchronization
 - Account setup
 - Microsoft 365
 - Google Workspace
 - iCloud
 - Data to synchronize
 - Mail
 - Photos
 - Calendar
 - Contacts
 - Recognizing data caps





·2.0 Networking

- Compare and contrast Transmission Control Protocol (TCP) and User Datagram Protocol (UDP) ports, protocols, and their purposes.
 - Ports and protocols
 - 20/21 File Transfer Protocol (FTP)
 - 22 Secure Shell (SSH)
 - 23 Telnet
 - 25 Simple Mail Transfer Protocol (SMTP)
 - 53 Domain Name System (DNS)
 - 67/68 Dynamic Host Configuration Protocol (DHCP)
 - 80 Hypertext Transfer Protocol (HTTP)
 - 110 Post Office Protocol 3 (POP3)

- 137/139 Network Basic Input/ Output System (NetBIOS)/ NetBIOS over TCP/IP (NetBT)
- 143 Internet Mail Access Protocol (IMAP)
- 161/162 Simple Network
 Management Protocol (SNMP)
- 389 Lightweight Directory Access Protocol (LDAP)
- 443 Hypertext Transfer Protocol Secure (HTTPS)
- 445 Server Message Block (SMB)/Common Internet File System (CIFS)

- 3389 Remote Desktop Protocol (RDP)
- TCP vs. UDP
 - Connectionless
 - DHCP
 - Trivial File Transfer Protocol (TFTP)
 - Connection-oriented
 - HTTPS
 - □ SSH

- 2.2 Compare and contrast common networking hardware.
 - Routers
 - Switches
 - Managed
 - Unmanaged
 - Access points
 - Patch panel

- Firewal
- Power over Ethernet (PoE)
 - Injectors
 - Switch
 - PoE standards
- Hub

- Cable modem
- Digital subscriber line (DSL)
- Optical network terminal (ONT)
- Network interface card (NIC)
- Software-defined networking (SDN)



2.3 Compare and contrast protocols for wireless networking.

- Frequencies
 - 2.4GHz
 - 5GHz
- Channels
 - Regulations
- 2.4GHz vs. 5GHz
- Bluetooth

- 802.11
- a
- b
- g
- n
- ac (WiFi 5)
- ax (WiFi 6)

- · Long-range fixed wireless
 - Licensed
 - Unlicensed
 - Power
 - Regulatory requirements for wireless power
- NFC
- Radio-frequency identification (RFID)

2.4 Summarize services provided by networked hosts.

- Server roles
 - DNS
 - DHCP
 - Fileshare
 - Print servers
 - Mail servers
 - Syslog
 - Web servers
 - Authentication, authorization, and accounting (AAA)

- Internet appliances
 - Spam gateways
 - Unified threat management (UTM)
 - Load balancers
 - Proxy servers

- Legacy/embedded systems
 - Supervisory control and data acquisition (SCADA)
- Internet of Things (IoT) devices

- Given a scenario, install and configure basic wired/wireless small office/home office (SOHO) networks.
 - Internet Protocol (IP) addressing
 - IPv4
 - Private addresses
 - Public addresses
 - IPv6
 - Automatic Private IP Addressing (APIPA)
 - Static
 - Dynamic
 - Gateway



2.6 Compare and contrast common network configuration concepts.

- DNS
 - Address
 - A
 - AAAA
 - Mail exchanger (MX)
 - Text (TXT)
 - Spam management
 - (i) DomainKeys Identified Mail (DKIM)
 - (ii) Sender Policy Framework (SPF)
 - (iii) Domain-based Message Authentication, Reporting, and Conformance (DMARC)

- DHCP
 - Leases
 - Reservations
 - Scope
- Virtual LAN (VLAN)
- Virtual private network (VPN)

- 2.7 Compare and contrast Internet connection types, network types, and their features.
 - Internet connection types
 - Satellite
 - Fiber
 - Cable
 - DSL
 - Cellular
 - Wireless Internet service provider (WISP)

- Network types
 - Local area network (LAN)
 - Wide area network (WAN)
 - Personal area network (PAN)
 - Metropolitan area network (MAN)
 - Storage area network (SAN)
 - Wireless local area network (WLAN)
- 2.8 Given a scenario, use networking tools.
 - Crimper
 - Cable stripper
 - · WiFi analyzer

- Toner probe
- Punchdown tool
- Cable tester

- Loopback plug
- Network tap





.3.0 Hardware

- Explain basic cable types and their connectors, features, and purposes.
 - Network cables
 - Copper
 - □ Cat 5
 - □ Cat 5e
 - □ Cat 6
 - □ Cat 6a
 - Coaxial
 - Shielded twisted pair(i) Direct burial
 - Unshielded twisted pair
 - Plenum
 - Optical
 - Fiber
 - T568A/T568B
 - Peripheral cables
 - USB 2.0
 - USB 3.0
 - Serial
 - Thunderbolt
 - Video cables

- High-Definition Multimedia Interface (HDMI)
- DisplayPort
- Digital Visual Interface (DVI)
- Video Graphics Array (VGA)
- Hard drive cables
 - Serial Advanced Technology Attachment (SATA)
 - Small Computer System Interface (SCSI)
 - External SATA (eSATA)
 - Integrated Drive Electronics
 (IDE)

- Adapters
- Connector types
 - RJ11
 - RJ45
 - Ftype
 - Straight tip (ST)
- Subscriber connector (SC)
- Lucent connector (LC)
- Punchdown block
- microUSB
- miniUSB
- USB-C
- Molex
- Lightning port
- DB9

- Given a scenario, install the appropriate RAM.
 - RAM types
 - Virtual RAM
 - Small outline dual inline memory module (SODIMM)
 - Double Data Rate 3 (DDR3)
 - Double Data Rate 4 (DDR4)
 - Double Data Rate 5 (DDR5)
 - Error correction code (ECC) RAM

- Single-channel
- Dual-channel
- Triple-channel
- Quad-channel



3.3 Given a scenario, select and install storage devices.

- Hard drives
 - Speeds
 - 5,400rpm
 - □ 7,200rpm
 - □ 10,000rpm
 - □ 15,000rpm
 - Form factor
 - 2.5
 - **3.5**

- SSDs
 - Communications interfaces
 - Non-volatile Memory Express (NVMe)
 - SATA
 - Peripheral Component
 Interconnect Express (PCIe)
 - Form factors
 - □ M.2
 - mSATA

- Drive configurations
 - Redundant Array of Independent (or Inexpensive) Disks (RAID) 0, 1. 5. 10
- · Removable storage
 - Flash drives
 - Memory cards
 - Optical drives

Given a scenario, install and configure motherboards, central processing units (CPUs), and add-on cards.

- Motherboard form factor
 - Advanced Technology eXtended (ATX)
 - Information Technology eXtended (ITX)
- Motherboard connector types
 - Peripheral Component Interconnect (PCI)
 - PCI Express (PCIe)
 - Power connectors
 - SATA
 - eSATA
 - Headers
 - M.2
- Motherboard compatibility
 - CPU sockets
 - Advanced Micro Devices, Inc. (AMD)
 - Intel
 - Server
 - Multisocket

- Desktop
- Mobile
- Basic Input/Output System (BIOS)/Unified Extensible

Firmware Interface (UEFI) settings

- Boot options
- USB permissions
- Trusted Platform Module (TPM) security features
- Fan considerations
- Secure Boot
- Boot password
- Encryption
 - TPM
 - Hardware security module (HSM)
- · CPU architecture
 - x64/x86
 - Advanced RISC Machine (ARM)
 - Single-core
 - Multicore

- Multithreading
- Virtualization support
- Expansion cards
 - Sound card
 - Video card
 - Capture card
 - NIC
- Cooling
 - Fans
 - Heat sink
 - Thermal paste/pads
 - Liquid

- Given a scenario, install or replace the appropriate power supply.
 - Input 110-120 VAC vs. 220-240 VAC
 - Output 3.3V vs. 5V vs. 12V
 - 20-pin to 24-pin motherboard adapter

- Redundant power supply
- Modular power supply
- Wattage rating
- Given a scenario, deploy and configure multifunction devices/printers and settings.
 - Properly unboxing a device setup location considerations
 - Use appropriate drivers for a given OS
 - Printer Control Language (PCL)
 vs. PostScript
 - Device connectivity
 - USB
 - Ethernet
 - Wireless

- Public/shared devices
 - Printer share
 - Print server
- Configuration settings
 - Duplex
 - Orientation
 - Tray settings
 - Quality

- Security
 - User authentication
 - Badging
 - Audit logs
 - Secured prints
- · Network scan services
 - Email
 - SMB
 - Cloud services
- Automatic document feeder (ADF)/flatbed scanner
- 3.7 Given a scenario, install and replace printer consumables.
 - Laser
 - Imaging drum, fuser assembly, transfer belt, transfer roller, pickup rollers, separation pads, duplexing assembly
 - Imaging process: processing, charging, exposing, developing, transferring, fusing, and cleaning
 - Maintenance: Replace toner, apply maintenance kit, calibrate, clean

- Inkiet
 - Ink cartridge, print head, roller, feeder, duplexing assembly, carriage belt
 - Calibration
 - Maintenance: Clean heads, replace cartridges, calibrate, clear jams
- Thermal
 - Feed assembly, heating element
 - Special thermal paper
 - Maintenance: Replace paper, clean heating element, remove debris
 - Heat sensitivity of paper

- Impact
- Print head, ribbon, tractor feed
- Impact paper
- Maintenance: Replace ribbon, replace print head, replace paper
- 3-D printer
 - Filament
 - Resin
 - Print bed



4.0 Virtualization and Cloud Computing


- 4.1 Summarize cloud-computing concepts.
 - Common cloud models
 - Private cloud
 - Public cloud
 - Hybrid cloud
 - Community cloud
 - Infrastructure as a service (laaS)
 - Software as a service (SaaS)
 - Platform as a service (PaaS)

- Cloud characteristics
 - Shared resources
 - Metered utilization
 - Rapid elasticity
 - High availability
 - File synchronization

- Desktop virtualization
 - Virtual desktop infrastructure (VDI) on premises
 - VDI in the cloud

- 4.2 Summarize aspects of client-side virtualization.
 - · Purpose of virtual machines
 - Sandbox
 - Test development
 - Application virtualization
 - Legacy software/OS
 - Cross-platform virtualization
 - Resource requirements
 - · Security requirements





5.0 Hardware and Network Troubleshooting

- Given a scenario, apply the best practice methodology to resolve problems.
 - Always consider corporate policies, procedures, and impacts before implementing changes
 - 1. Identify the problem
 - Gather information from the user, identify user changes, and, if applicable, perform backups before making changes
 - Inquire regarding environmental or infrastructure changes
- 2. Establish a theory of probable cause (question the obvious)
 - If necessary, conduct external or internal research based on symptoms
- 3. Test the theory to determine the cause
 - Once the theory is confirmed, determine the next steps to resolve the problem
 - If the theory is not confirmed, re-establish a new theory or escalate

- 4. Establish a plan of action to resolve the problem and implement the solution
 - Refer to the vendor's instructions for guidance
- 5. Verify full system functionality and, if applicable, implement preventive measures
- 6. Document the findings, actions, and outcomes

- Given a scenario, troubleshoot problems related to motherboards, RAM, CPU, and power.
 - Common symptoms
 - Power-on self-test (POST) beeps
 - Proprietary crash screens (blue screen of death [BSOD]/ pinwheel)
- Black screen
- No power
- Sluggish performance
- Overheating
- Burning smell

- Intermittent shutdown
- Application crashes
- Grinding noise
- Capacitor swelling
- Inaccurate system date/time





Given a scenario, troubleshoot and diagnose problems with storage drives and RAID arrays.

- Common symptoms
 - Light-emitting diode (LED) status indicators
 - Grinding noises
 - Clicking sounds

- Bootable device not found
- Data loss/corruption
- RAID failure
- Self-monitoring, Analysis, and Reporting Technology
- (S.M.A.R.T.) failure
- Extended read/write times
- Input/output operations per second (IOPS)
- Missing drives in OS
- Given a scenario, troubleshoot video, projector, and display issues.
 - Common symptoms
 - Incorrect data source
 - Physical cabling issues
 - Burned-out bulb

- Fuzzy image
- Display burn-in
- Dead pixels
- Flashing screen

- Incorrect color display
- Audio issues
- Dim image
- Intermittent projector shutdown
- Given a scenario, troubleshoot common issues with mobile devices.
 - Common symptoms
 - Poor battery health
 - Swollen battery
 - Broken screen

- Improper charging
- Poor/no connectivity
- Liquid damage
- Overheating

- Digitizer issues
- Physically damaged ports
- Malware
- Cursor drift/touch calibration



5.6 Given a scenario, troubleshoot and resolve printer issues.

- Common symptoms
 - Lines down the printed pages
 - Garbled print
 - Toner not fusing to paper
 - Paper jams
 - Faded print
 - Incorrect paper size

- Paper not feeding
- Multipage misfeed
- Multiple prints pending in queue
- Speckling on printed pages
- Double/echo images on the print
- Incorrect color settings
- Grinding noise

- Finishing issues
 - Staple jams
 - Hole punch
- Incorrect page orientation

Given a scenario, troubleshoot problems with wired and wireless networks.

- Common symptoms
 - Intermittent wireless connectivity
 - Slow network speeds
- Limited connectivity
- Jitter
- Poor Voice over Internet Protocol (VoIP) quality
- Port flapping
- High latency
- External interference



CompTIA A+ Core 1 (220-1101) Acronym List

The following is a list of acronyms that appear on the CompTIA A+ Core 1 (220-1101) exam. Candidates are encouraged to review the complete list and attain a working knowledge of all listed acronyms as part of a comprehensive exam preparation program.

Acronym Definition Acronym Definition	
AAA Authentication, Authorization, and DIMM Dual Inline Memory Module	
Accounting DKIM DomainKeys Identified Mail	
AC Alternating Current DMA Direct Memory Access	
ACL Access Control List DMARC Domain-based Message Authenti	cation,
ADF Automatic Document Feeder Reporting, and Conformance	
AES Advanced Encryption Standard DNS Domain Name System	
AP Access Point DoS Denial of Service	
APFS Apple File System DRAM Dynamic Random-Access Memor	У
APIPA Automatic Private Internet Protocol DRM Digital Rights Management	
Addressing DSL Digital Subscriber Line	
APK Android Package DVI Digital Visual Interface	
ARM Advanced RISC [Reduced Instruction Set DVI-D Digital Visual Interface-Digital	
Computer] Machine ECC Error Correcting Code	
ARP Address Resolution Protocol EFS Encrypting File System	
ATA Advanced Technology Attachment EMI Electromagnetic Interference	
ATM Asynchronous Transfer Mode EOL End-of-Life	
ATX Advanced Technology Extended eSATA External Serial Advanced Technol	ogy
AUP Acceptable Use Policy Attachment	
BIOS Basic Input/Output System ESD Electrostatic Discharge	
BSOD Blue Screen of Death EULA End-User License Agreement	
BYOD Bring Your Own Device exFAT Extensible File Allocation Table	
CAD Computer-aided Design ext Extended File System	
CAPTCHA Completely Automated Public Turing Test FAT File Allocation Table	
to Tell Computers and Humans Apart FAT12 12-bit File Allocation Table	
CD Compact Disc FAT16 16-bit File Allocation Table	
CDFS Compact Disc File System FAT32 32-bit File Allocation Table	
CDMA Code-Division Multiple Access FSB Front-Side Bus	
CERT Computer Emergency Response Team FTP File Transfer Protocol	
CIFS Common Internet File System GFS Grandfather-Father-Son	
CMD Command Prompt GPS Global Positioning System	
CMOS Complementary Metal-Oxide GPT GUID [Globally Unique Identifier]	Partition
Semiconductor Table	
CPU Central Processing Unit GPU Graphics Processing Unit	
CRL Certificate Revocation List GSM Global System for Mobile Commu	nications
DC Direct Current GUI Graphical User Interface	
DDoS Distributed Denial of Service GUID Globally Unique Identifier	
DDR Double Data Rate HAL Hardware Abstraction Layer	
DHCP Dynamic Host Configuration Protocol HAV Hardware-assisted Virtualization	



Acronym	Definition	Acronym	Definition
HCL	Hardware Compatibility List	MX	Mail Exchange
HDCP	High-bandwidth Digital Content Protection	NAC	Network Access Control
HDD	Hard Disk Drive	NAT	Network Address Translation
HDMI	High-Definition Multimedia Interface	NDA	Non-disclosure Agreement
HSM	Hardware Security Module	NetBIOS	Networked Basic Input/Output System
HTML	Hypertext Markup Language	NetBT	NetBIOS over TCP/IP [Transmission Control
HTTP	Hypertext Transfer Protocol	. (0.2)	Protocol/Internet Protocol]
HTTPS	Hypertext Transfer Protocol Secure	NFC	Near-field Communication
1/0	Input/Output	NFS	Network File System
laaS	Infrastructure as a Service	NIC	Network Interface Card
ICR	Intelligent Character Recognition	NTFS	New Technology File System
IDE	Integrated Drive Electronics	NVMe	Non-volatile Memory Express
IDS	Intrusion Detection System	OCR	Optical Character Recognition
IEEE	Institute of Electrical and Electronics	OLED	Organic Light-emitting Diode
	Engineers	ONT	Optical Network Terminal
IMAP	Internet Mail Access Protocol	OS	Operating System
IOPS	Input/Output Operations Per Second	PaaS	Platform as a Service
IoT	Internet of Things	PAN	Personal Area Network
IP	Internet Protocol	PC	Personal Computer
IPS	Intrusion Prevention System	PCle	Peripheral Component Interconnect Express
IPS	In-plane Switching	PCL	Printer Command Language
IPSec	Internet Protocol Security	PE PE	Preinstallation Environment
IR	Infrared	PII	Personally Identifiable Information
IrDA	Infrared Data Association	PIN	Personal Identification Number
IRP	Incident Response Plan	PKI	Public Key Infrastructure
ISO	International Organization for	PoE	Power over Ethernet
	Standardization	POP3	Post Office Protocol 3
ISP	Internet Service Provider	POST	Power-on Self-Test
ITX	Information Technology eXtended	PPP	Point-to-Point Protocol
KB	Knowledge Base	PRL	Preferred Roaming List
KVM	Keyboard-Video-Mouse	PSU	Power Supply Unit
LAN	Local Area Network	PXE	Preboot Execution Environment
LC	Lucent Connector	RADIUS	Remote Authentication Dial-in User Service
LCD	Liquid Crystal Display	RAID	Redundant Array of Independent (or
LDAP	Lightweight Directory Access Protocol		Inexpensive) Disks
LED	Light-emitting Diode	RAM	Random-access Memory
MAC	Media Access Control/Mandatory Access	RDP	Remote Desktop Protocol
	Control	RF	Radio Frequency
MAM	Mobile Application Management	RFI	Radio-Frequency Interference
MAN	Metropolitan Area Network	RFID	Radio-Frequency Identification
MBR	Master Boot Record	RJ11	Registered Jack Function 11
MDM	Mobile Device Management	RJ45	Registered Jack Function 45
MFA	Multifactor Authentication	RMM	Remote Monitoring and Management
MFD	Multifunction Device	RTO	Recovery Time Objective
MFP	Multifunction Printer	SaaS	Software as a Service
MMC	Microsoft Management Console	SAN	Storage Area Network
MOU	Memorandum of Understanding	SAS	Serial Attached SCSI [Small Computer
MSDS	Material Safety Data Sheet		System Interface]
MSRA	Microsoft Remote Assistance	SATA	Serial Advanced Technology Attachment
			= - -



Acronym	Definition	Acronym	Definition
SC	Subscriber Connector	TLS	Transport Layer Security
SCADA	Supervisory Control and Data Acquisition	TN	Twisted Nematic
SCP	Secure Copy Protection	TPM	Trusted Platform Module
SCSI	Small Computer System Interface	UAC	User Account Control
SDN	Software-defined Networking	UDP	User Datagram Protocol
SFTP	Secure File Transfer Protocol	UEFI	Unified Extensible Firmware Interface
SIM	Subscriber Identity Module	UNC	Universal Naming Convention
SIMM	Single Inline Memory Module	UPnP	Universal Plug and Play
S.M.A.R.T.	Self-monitoring Analysis and Reporting	UPS	Uninterruptible Power Supply
	Technology	USB	Universal Serial Bus
SMB	Server Message Block	UTM	Unified Threat Management
SMS	Short Message Service	UTP	Unshielded Twisted Pair
SMTP	Simple Mail Transfer Protocol	VA	Vertical Alignment
SNMP	Simple Network Management Protocol	VDI	Virtual Desktop Infrastructure
SNTP	Simple Network Time Protocol	VGA	Video Graphics Array
SODIMM	Small Outline Dual Inline Memory Module	VLAN	Virtual LAN [Local Area Network]
SOHO	Small Office/Home Office	VM	Virtual Machine
SPF	Sender Policy Framework	VNC	Virtual Network Computer
SQL	Structured Query Language	VoIP	Voice over Internet Protocol
SRAM	Static Random-access Memory	VPN	Virtual Private Network
SSD	Solid-State Drive	VRAM	Video Random-access Memory
SSH	Secure Shell	WAN	Wide Area Network
SSID	Service Set Identifier	WEP	Wired Equivalent Privacy
SSL	Secure Sockets Layer	WISP	Wireless Internet Service Provider
SSO	Single Sign-on	WLAN	Wireless LAN [Local Area Network]
ST	Straight Tip	WMN	Wireless Mesh Network
STP	Shielded Twisted Pair	WPA	WiFi Protected Access
TACACS	Terminal Access Controller Access-Control	WWAN	Wireless Wide Area Network
	System	XSS	Cross-site Scripting
TCP	Transmission Control Protocol		
TCP/IP	Transmission Control Protocol/Internet		
	Protocol		
TFTP	Trivial File Transfer Protocol		
TKIP	Temporal Key Integrity Protocol		



CompTIA A+ Core 1 (220-1101) Proposed Hardware and Software List

**CompTIA has included this sample list of hardware and software to assist candidates as they prepare for the A+ Core 1 (220-1101) exam. This list may also be helpful for training companies that wish to create a lab component to their training offering. The bulleted lists below each topic are sample lists and are not exhaustive.

Equipment

- · Apple tablet/smartphone
- Android tablet/smartphone
- Windows tablet
- Chromebook
- Windows laptop/Mac laptop/Linux laptop
- Windows desktop/Mac desktop/ Linux desktop
- Windows server with Active
 Directory and Print Management
- Monitors
- Projectors
- · SOHO router/switch
- · Access point
- VoIP phone
- Printer
 - Laser/inkjet
 - Wireless
 - 3-D printer
 - Thermal
- Surge suppressor
- Uninterruptible power supply (UPS)
- Smart devices (IoT devices)
- · Server with a hypervisor
- · Punchdown block
- · Patch panel
- Webcams
- Speakers
- Microphones

Spare parts/hardware

- Motherboards
- RAM
- Hard drives
- Power supplies
- Video cards
- Sound cards
- Network cards
- Wireless NICs
- Fans/cooling devices/heat sink
- CPUs
- Assorted connectors/cables
 - USB
 - HDMI
 - DisplayPort
 - DVI
- VGA
- Adapters
 - Bluetooth adapter
- Network cables
- Unterminated network cable/ connectors
- Alternating current (AC) adapters
- · Optical drives
- Screws/standoffs
- Cases
- Maintenance kit
- Mice/keyboards
- Keyboard-video-mouse (KVM)
- · Console cable
- SSD

Tools

- Screwdriver
- Multimeter
- · Wire cutters
- Punchdown tool
- Crimper
- · Power supply tester
- Cable stripper
- · Standard technician toolkit
- Electrostatic discharge (ESD) strap
- Thermal paste
- · Cable tester
- · Cable toner
- WiFi analyzer
- SATA to USB connectors

Software

- Operating systems
 - Linux
 - Chrome OS
 - Microsoft Windows
 - macOS
 - Android
 - iOS
- Preinstallation environment (PE) disk/live compact disc (CD)
- Antivirus software
- · Virtualization software
- Anti-malware
- Driver software

